

**RI EERMC** 

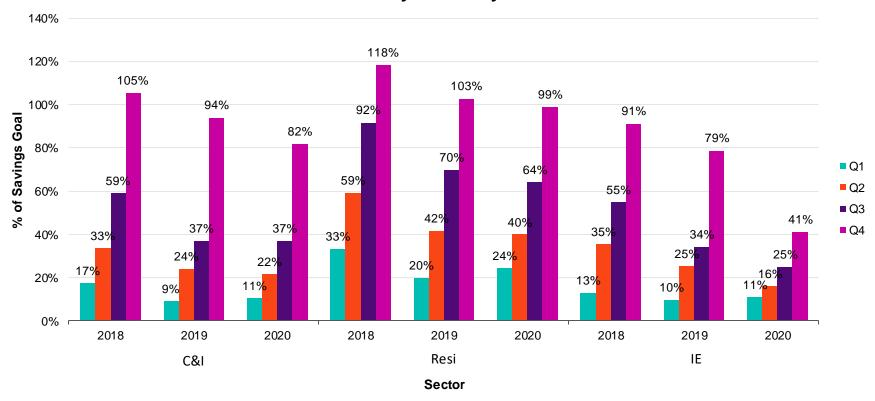
February 18, 2021



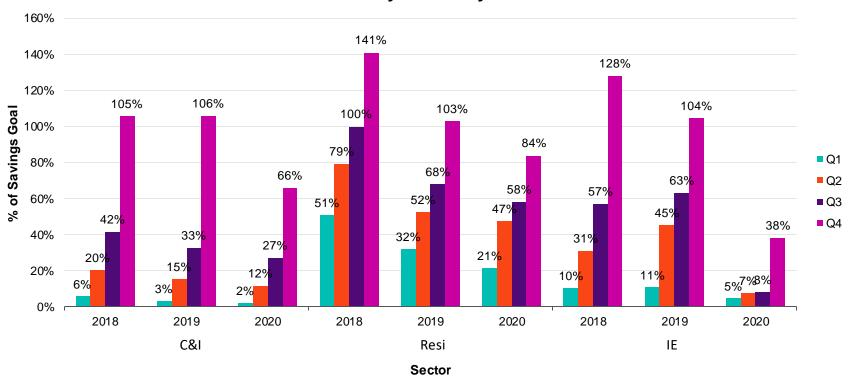
## **Summary**

01	Savings Goals Update	03
02	Residential and Income Eligible Highlights	05
03	Commercial & Industrial Highlights	07
04	Codes and Standards	09

# Electric Portfolio Progress Towards Energy Savings Goals (Annual MWh) 2018-2020 by Sector by Quarter



# Gas Portfolio Progress Towards Energy Savings Goals (Annual MMBtu) 2018-2020 by Sector by Quarter



## **Residential Q4 Overview**

## Market Rate



99.0% of the annual electric goal

(77,296 MWh)



83.7% of the annual gas goal (159,040 MMBtu)

## Income Eligible



41.1%

of the annual electric goal (2,529 MWh)



38.3%

of the annual gas goal (13,210 MMBtu)

## **Fourth Quarter Highlights**

Residential New Construction

#### 2021 Historic Mill Renovation

Completed restoration and renovation of 42,000 sq ft historic mill building on National Register of Historic Building



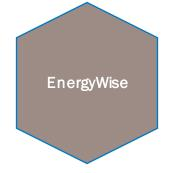
#### **Multifamily Coordination**

Worked with property owner to upgrade hot water and lighting savings opportunities in six buildings while property managers were on site for routine, annual building maintenance



### **Opportunities Implemente**d

- Income Eligible engaged freelance auditors to supplement CAP capabilities
- No-contact heat pump QC inspection and testing protocol



#### **Landlord Outreach**

Participated in two webinars promoting programs to landlords

## **C&I Q4 Overview**

## New Construction



174.6% of the annual electric goal (17,161 MWh)



Retrofit

68.0% of the annual electric goal (49,585 MWh)



**Small Business** 

89.4% of the annual electric goal (10,275 MWh)



119.7% of the annual gas goal (54,455 MMBtu)



53.1% of the annual gas goal (86,489 MMBtu)



139.2% of the annual gas goal (3,513 MMBtu)

## **C&I Project Highlights**

### **New Construction Highlights:**

- A major RI manufacturer installed an energy efficient fume mitigation system that is projected to save nearly 1,000,000 net kWh per year.
- The EnergySmart Grocer initiative completed a massive installation at a protein processing plant. Installed measures included HVAC, EMS, and VSDs. The initiative was able to book over 750,000 gross annual kWh in savings from this site.

### **Retrofit Highlights:**

 A municipality completed the installation of LED streetlights. This was one of the Company's largest projects in Q4

### **Small Business Direct Install Highlights:**

The program completed several projects at houses of worship in the fourth quarter. This
concluded a year of successful outreach to this segment. Retrofits were completed at
over 30 sites. Measures included lighting, lighting controls, domestic hot water
(DHW) and WiFi and programmable setback thermostats.

## **Codes and Standards**

#### Relevant KPIs

Fifteen training events engaged 177
industry stakeholders. Ten were focused
on residential construction (120
attendees) and five were focused on
commercial (57 attendees).

## **Challenges and Responses**

 CCEI expanded its interactive webinar approach to include shorter 15-30minute presentations and recorded webinars (that can be viewed on demand or can be scheduled at specific times with an opportunity for live Q&A). This supplements tactics to increase participant engagement.

