ELECTRIC

MONTHLY DATA SNAPSHOT

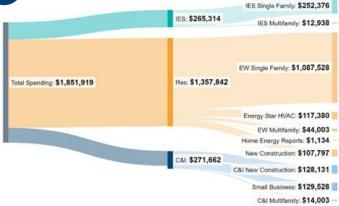
Year-to-Date February 2024

C&I Retrofit: \$0



DOLLARS SPENT

1 Distribution of Spending (\$)



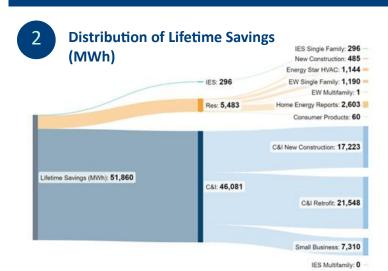
3 Cumulative Spending (\$ million)



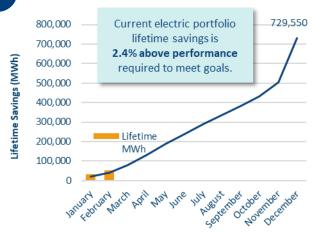
5 Spending by Program (\$)

Program	% Spending Achieved	YTD Spending		Planned Spending	
IES Single Family	3%	\$	366,631	\$ 11,843,223	
IES Multifamily	1%	\$	41,128	\$ 3,335,818	
IES Sector Total	3%	\$	407,759	\$ 15,179,041	
New Construction	4%	\$	59,536	\$ 1,591,952	
Energy Star HVAC	5%	\$	262,379	\$ 5,340,777	
EW Single Family	11%	\$	1,753,578	\$ 15,585,262	
EW Multifamily	2%	\$	33,157	\$ 1,341,243	
Home Energy Reports	0%	\$	6,175	\$ 2,145,796	
Consumer Products	2%	\$	60,455	\$ 2,489,065	
Residential Sector Total	8%	\$	2,175,280	\$ 28,494,094	
C&I New Construction	2%	\$	199,514	\$ 8,269,222	
C&I Retrofit	1%	\$	134,864	\$ 22,176,219	
Small Business	5%	\$	390,571	\$ 7,552,214	
C&I Sector Total	2%	\$	724,949	\$ 37,997,655	
Portfolio Total	4%	\$	3,307,988	\$ 81,670,790	

ENERGY SAVED



4 Cumulative Lifetime Savings (MWh)



6 Lifetime Savings by Program (MWh)

Program	% Savings Achieved	YTD Savings	Planned Savings
IES Single Family	1%	296	36,840
IES Multifamily	0%	-	18,518
IES Sector Total	1%	296	55,358
New Construction	3%	485	15,904
Energy Star HVAC	1%	1,144	112,749
EW Single Family	8%	1,190	14,991
EW Multifamily	0%	1	8,122
Home Energy Reports	11%	2,603	23,359
Consumer Products	0%	60	15,323
Residential Sector Total	3%	5,483	190,447
C&I New Construction	9%	17,223	181,356
C&I Retrofit	9%	21,548	242,515
Small Business	12%	7,310	59,873
C&I Sector Total	10%	46,081	483,744
Portfolio Total	7 %	51,861	729,550

ELECTRIC

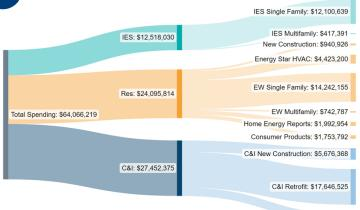
MONTHLY DATA SNAPSHOT

Instructional Guide

Small Business: \$4,129,482



1 Distribution of Spending (\$)



Figures 1 & 2 (Sankey Diagrams)

Figures 1 and 2 illustrate the distribution of spending and lifetime savings for each sector and program using Sankey Diagrams. The darker shades represent sector-level branches and lighter shades represent program-level branches.

Each branch of the Sankey Diagram displays year-to-date (YTD) performance, or total achievement through the current month. These figures provide an overview of how spending and savings are spread across each sector and program in order to understand the composition of spending and savings for the total portfolio.

3 Cumulative Spending (\$ million)



Figures 3 & 4 (Performance Forecasts)

Figures 3 and 4 compare YTD spending and savings (illustrated by vertical columns) to estimated monthly achievement required to meet planned goals (shown by a forecast line in a darker shade).

The estimated monthly achievement required to meet planned goals is informed by a two-year rolling average of monthly program achievement data. Any instance where the vertical columns for YTD achievement fall below the forecast line indicate that performance to date is below what would likely be required to meet goals. The opposite is true if YTD achievement exceeds the forecast line.

5 Spending by Program (\$)

Program	% Spending Achieved	YTD Spending		Planned Spending	
IES Single Family	102%	\$	12,100,639	\$	11,843,223
IES Multifamily	13%	\$	417,391	\$	3,335,818
IES Sector Total	82%	\$	12,518,030	\$	15,179,041
New Construction	59%	\$	940,926	\$	1,591,952
Energy Star HVAC	83%	\$	4,423,200	\$	5,340,777
EW Single Family	91%	\$	14,242,155	\$	15,585,262
EW Multifamily	55%	\$	742,787	\$	1,341,243
Home Energy Reports	93%	\$	1,992,954	\$	2,145,796
Consumer Products	70%	\$	1,753,792	\$	2,489,065
Residential Sector Total	85%	\$	24,095,814	\$	28,494,094
C&I New Construction	69%	\$	5,676,368	\$	8,269,222
C&I Retrofit	80%	\$	17,646,525	\$	22,176,219
Small Business	55%	\$	4,129,482	\$	7,552,214
C&I Sector Total	72 %	\$	27,452,375	\$	37,997,655
Portfolio Total	78%	\$	64,066,219	\$	81,670,790

Figures 5 & 6 (Program Performance)

Figures 5 and 6 display data bars next to each program, which indicate the percent of budget spent or planned savings achieved to date. The data bars directly correspond to the percent achievement, meaning the bars will increase in size depending on achievement to date.

The columns next to the data bars show numerical values for YTD program spending and savings. Each program and sector is sorted by color for clarity.

Note: Values in Instructional Guide are placeholders.

ELECTRIC

MONTHLY DATA SNAPSHOT

Program
Descriptions &
Definitions



INCOME ELIGIBLE SERVICES (IES) PROGRAM DESCRIPTIONS

Income-Eligible Single-Family: The IES Single Family program offers home energy assessments, weatherization services, appliance, and heating system replacements with no customer cost to qualified single-family customers.

Income-Eligible Multifamily: The IES Multifamily program offers comprehensive energy services (energy assessments, incentives for heating and domestic hot water systems, air source heat pumps, cooling equipment, water-saving installations, and smart thermostats) for eligible multifamily customers.

COMMERCIAL & INDUSTRIAL (C&I) PROGRAM DESCRIPTIONS

Large C&I New Construction: This program offers financial incentives and technical assistance to customers, design professionals, developers, and vendors to encourage energy efficiency in new construction, major renovation, planned replacement of aging equipment, and replacement of failed equipment projects.

Large C&I Retrofit: The Large C&I Retrofit program's incentives help customers in defraying part of the material and labor costs associated with replacing existing equipment with higher-efficiency measures.

Small Business Direct Install: This program offers free on-site energy assessments and robust incentives for small, non-residential customers (all non-residential customers below 1.5 million kWh in electric energy consumption).

RESIDENTIAL PROGRAM DESCRIPTIONS

Residential New Construction: This program helps residential new construction and major renovation projects meet high energy performance standards and provides education and training support to builders, designers, tradespeople, and code officials.

Energy Star Heating, Ventilation, and Air Conditioning (HVAC): This program promotes the installation of high efficiency central air conditioners and eligible heat pumps for electric customers and new energy-efficient natural gas related equipment including boilers, furnaces, windows, water heating equipment, thermostats, and watersaving devices.

EnergyWise Single-Family: The EnergyWise Single-Family program offers single-family customers (homes with 1-4 dwelling units) in-home energy assessments, weatherization services, and information regarding their energy usage and energy-saving opportunities. The program is designed as a direct-to-customer offering that educates residential customers on how they can make their home more energy efficient. Once the assessment and energy saving installations are completed, participants receive energy efficiency recommendations and technical assistance, as well as financial incentives to upgrade to high efficiency HVAC equipment, water heating systems, insulation, and smart thermostats.

EnergyWise Multifamily: This program offers comprehensive energy services for market rate multifamily customers (buildings with 5+ dwelling units), including energy assessments, incentives for heating and domestic hot water systems, cooling equipment, and weatherization.

Home Energy Reports (HER): HER is a behavioral-based offering designed to make customers aware of their energy consumption through personalized print and email reports and a seamlessly integrated website. Each of the communication channels displays a customer's energy consumption patterns, sets an energy reduction goal for each customer, and contains a normative comparison to similarly sized and heated homes.

Residential Consumer Products: This program promotes the purchase and installation of energy-efficient products and appliances by offering discounts through an online marketplace and at retail stores.

OTHER DEFINITIONS

Watt-hour (Wh) – Unit of measurement for electric energy; used to denote electric-energy consumption or savings in kilowatt-hours (kWh), megawatt-hours (MWh), gigawatt-hours (GWh), etc.

British Thermal Unit (Btu) – Unit of measurement for thermal energy and the amount of heat needed to raise one pound of water at maximum density through one degree Fahrenheit; typically used to denote gas and delivered-fuels consumption or savings in million-British Thermal Units (MMBtu).

Year-to-Date (YTD) – The time period from the beginning of the current calendar year to the current date. YTD data in this Data Snapshot represents spending and savings data through the end of the month listed in the header of Page 1.

Program – A set of strategies and offerings designed to reduce energy demand by encouraging the adoption of energy-efficient equipment and behaviors within a specific customer segment.

Sector – A grouping of customer segments with shared characteristics; typically sorted into Residential (Residential and Income-Eligible) and Non-Residential (Commercial & Industrial and Small Business) categories.

Portfolio – The collection of all sectors and programs that target specific fuels (electric or gas).